

ASSW-L

Light Duty Adjustable Stand Side Winding With pin locking swivel bracket welded in position

Outer Tube	50mm x 50mm x 3mm
Inner Tube	40mm x 40mm x 2.5mm
Lift	210mm
Unit Weight	7.1kg
Static Load Capacity	750kg
Finish	Zinc

_____A

Light Duty Side Winding



ASSW-LMT

Light Duty Adjustable Stand Side Winding

With swivel mounting tube welded in position

Outer Tube	50mm x 50mm x 3mm
Inner Tube	40mm x 40mm x 2.5mm
Lift	210mm
Unit Weight	5.8kg
Static Load Capacity	750kg
Finish	Zinc



ASSW-LN

Light Duty Adjustable Stand Side Winding

No swivel bracket or mounting tube

	J
Outer Tube	50mm x 50mm x 3mm
Inner Tube	40mm x 40mm x 2.5mm
Lift	210mm
Unit Weight	4.8kg
Static Load Capacity	750kg
Finish	Zinc

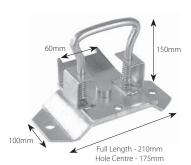


AS-LDSB50

Pin Locking Swivel Bracket

To suit ASSW-LN

10 3017 (3317 E11	
Suit Outer Tube	50mm x 50mm
Unit Weight	2.2kg
Static Load Capacity	1000kg
Finish	Zinc
Hole Size	14mm



AS-LDSB1

Pin Locking Swivel Bracket

To suit ASSW-M

10 3010 / 133 11 111	
Suit Outer Tube	60mm x 60mm
Unit Weight	2.3kg
Static Load Capacity	1000kg
Finish	Zinc
Hole Size	14mm



ASSW-M

Medium Duty Adjustable Stand Side Winding

No swivel bracket or mounting tube

Outer Tube	60mm x 60mm x 4mm
Inner Tube	50mm x 50mm x 3mm
Lift	350mm
Unit Weight	8.6kg
Static Load Capacity	1000kg
Closed Height	575mm
Finish	Zinc

Medium Duty Side Winding



ASSW-MLH

Medium Duty Adjustable Stand Side Winding

Loose handle, no swivel bracket or mounting tube

Outer Tube	60mm x 60mm x 4mm
Inner Tube	50mm x 50mm x 3mm
Lift	350mm
Unit Weight	8.6kg
Static Load Capacity	1000kg
Closed Height	575mm
Finish	Zinc

WARNING: When using a power drill to adjust legs or stands, set drill on the lowest torque and speed setting. Failure to do so may result in damage to the internal components. Strictly no impact drills!



ASSW-MLHB-M-G

Medium Duty Adjustable Stand Side Winding

Loose handle, with pin locking swivel bracket

Outer Tube	60mm x 60mm x 4mm
Inner Tube	50mm x 50mm x 3mm
Lift	350mm
Unit Weight	11kg
Static Load Capacity	1000kg
Closed Height	575mm
Finish	Galv

Pin locking swivel bracket welded at 90mm from top

WARNING: When using a power drill to adjust legs or stands, set drill on the lowest torque and speed setting. Failure to do so may result in damage to the internal components. Strictly no impact drills!

ASSW-MLHB-H-G

Medium Duty Adjustable Stand Side Winding

Loose handle, with pin locking swivel bracket

Outer Tube	60mm x 60mm x 4mm
Inner Tube	50mm x 50mm x 3mm
Lift	350mm
Unit Weight	11kg
Static Load Capacity	1000kg
Closed Height	575mm
Finish	Galv
Pin locking swivel bracket welded at highest position	

WARNING: When using a power drill to adjust legs or stands, set drill on the lowest torque and speed setting. Failure to do so may result in damage to the internal components. Strictly no impact drills!



ASSW-MLHB-G

Medium Duty Adjustable Stand Side Winding

Loose handle, with pin locking swivel bracket

Outer Tube	60mm x 60mm x 4mm
Inner Tube	50mm x 50mm x 3mm
Lift	350mm
Unit Weight	11kg
Static Load Capacity	1000kg
Closed Height	575mm
Finish	Galv

Pin locking swivel bracket welded at 120mm from top

WARNING: When using a power drill to adjust legs or stands, set drill on the lowest torque and speed setting. Failure to do so may result in damage to the internal components. Strictly no impact drills!



ASSW-M-RF ASSW-M-RFLH

Medium Duty Adjustable Stand Side Winding

Fixed handle, or loose handle

removable rubber foot

Outer Tube	60mm x 60mm x 4mm
Inner Tube	50mm x 50mm x 3mm
Lift	350mm
Unit Weight	9.2kg
Static Load Capacity	1000kg
Closed Height	620mm
Foot Diameter	150mm
Finish	Zinc





BEVGEARS-MK

Bevel gears for ASSW-M/MLH series. Key way type

	, .,	
I.D.	12mm	
O.D.	35.55mm	
Teeth	15	



PLASCAPS70X70

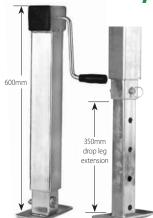
Plastic end caps, nuts and bolts for ASSW-DL/H/M series

00103 101 713	SW DE/11/W Series
ID	60mm x 60mm
Fits Tube	70mm x 70mm
Caps	2



Medium/Heavy Duty Side Winding

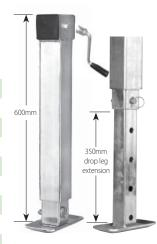




Heavy Duty Adjustable Stand Side Winding

With drop leg

man arop leg	
Outer Tube	70mm x 70mm x 4mm
Inner Tube	60mm x 60mm x 4mm
Drop Leg	50mm x 50mm x 3mm
Lift	350mm
Leg Extension	350mm
Max Extension	700mm
Unit Weight	11.6kg
Static Load Capacity	1500kg
Finish	Zinc



ASSW-DLLH

Heavy Duty Adjustable Stand Side Winding

With drop leg and loose handle

with aloping	aria 1003c riariare
Outer Tube	70mm x 70mm x 4mm
Inner Tube	60mm x 60mm x 4mm
Drop Leg	50mm x 50mm x 3mm
Lift	350mm
Leg Extension	350mm
Max Extension	700mm
Unit Weight	11.6kg
Static Load Capacity	1500kg
Finish	Zinc

WARNING: When using a power drill to adjust legs or stands, set drill on the lowest torque and speed setting. Failure to do so may result in damage to the internal components. Strictly no impact drills!



ASSW-DLLH-XL

Medium Duty Adjustable Stand Side Winding Extra Long

Loose handle

Outer Tube	70mm x 70mm x 4mm
Inner Tube	60mm x 60mm x 4mm
Drop Leg	50mm x 50mm x 3mm
Lift	350mm
Leg Extension	400mm
Max Extension	750mm
Unit Weight	15.1kg
Static Load Capacity	1000kg
Closed Height	900mm
Finish	Zinc

WARNING: When using a power drill to adjust legs or stands, set drill on the lowest torque and speed setting. Failure to do so may result in damage to the internal components. Strictly no impact drills!



ASSW-1.4M

Medium Duty Adjustable Stand Side Winding

Loose handle

Outer Tube	60mm x 60mm x 4mm
Inner Tube	50mm x 50mm x 3mm
Lift	250mm
Closed Height	1150mm
Unit Weight	12.2kg
Static Load Capacity	1000kg
Finish	Zinc
Note: Do not extend past 1.4m total height.	
WARNING: When using a power drill to adjust logo or	

WARNING: When using a power drill to adjust legs or stands, set drill on the lowest torque and speed setting. Failure to do so may result in damage to the internal components. Strictly no impact drills!



Inner Tube

OD	52mm
ID	40mm
Wall Thickness	6mm

AS-MT

Mounting Tubes Swivel For Adjustable Stands

Unit Weight 0.9kg Static Load Capacity 1000kg

Outer Tube

OD	65mm
ID	53mm
Wall Thickness	6mm



AS-HDSB1

Pin Locking Swivel Bracket

For heavy duty Adjustable Stands. To suit ASSW-H & ASSW-DL

Plate Size	220mm x 140mm
Unit Weight	4.9Kg
Static Load Capacity	2000kg
Fits Tube	70mm x70mm

610mm

ASSW-H-RF

Heavy Duty Adjustable Stand Side Winding - Fixed Handle

Removable rubber foot

	00000
Outer Tube	70mm x 70mm x 4mm
Inner Tube	60mm x 60mm x 4mm
Lift	350mm
Unit Weight	11.55kg
Static Load Capacity	2000kg
Closed Height	610mm
Foot Diameter	150mm
Finish	Zinc

Medium/Heavy Duty Side Winding

ASSW-1.0MT-LH



Medium Duty Adjustable Stand
Side Winding - Loose Handle
Welded AS-MT at highest position
Outer Tube 60mm x 60mm x 4mm
Inner Tube 50mm x 50mm x 4mm
Lift 350mm

Inner Tube	50mm x 50mm x 4mm
Lift	350mm
Unit Weight	12.75kg
Static Load Capacity	1000kg
Closed Height	610mm
Finish	Zinc

WARNING: When using a power drill to adjust legs or stands, set drill on the lowest torque and speed setting. Failure to do so may result in damage to the internal components. Strictly no impact drills!



ASSW-LH-NDL

Heavy Duty Adjustable Stand Side Winding - Loose Handle

No drop leg

Outer Tube	70mm x 70mm x 4mm
Inner Tube	60mm x 60mm x 4mm
Lift	350mm
Unit Weight	10.15kg
Static Load Capacity	1500kg*
Closed Height	580mm
ID	50mm
Finish	7inc



* Note: With a standard steel drop leg fitted, the Static Load Capacity is 1500kg, however this will vary depending on which alternative leg is fitted

WARNING: When using a power drill to adjust legs or stands, set drill on the lowest torque and speed setting. Failure to do so may result in damage to the internal components. Strictly no impact drills!



860mm

755mm

Medium Duty Adjustable Stand Side Winding - Loose Handle Welded AS-MT at highest position

Outer Tube	60mm x 60mm x 4mm
Inner Tube	50mm x 50mm x 4mm
Lift	350mm
Unit Weight	12.75kg
Static Load Capacity	1000kg
Closed Height	860mm
Finish	Zinc

2024 - V2 www.manutec.com.au


Heavy Duty & Extra Heavy Duty Side Winding



ASSW-DLHD

Extra Heavy Duty Adjustable Stand Side Winding - Fixed Handle

Drop leg	
Outer Tube	80mm x 80mm x 4mm
Inner Tube	70mm x 70mm x 4mm
Drop Leg	60mm x 60mm
Lift	260mm
Unit Weight	18.3kg
Static Load Capacity	2500kg
Closed Height	650mm
Leg Extension	280mm
Drive Ratio	2:5:1
5 Pin Position	70mm apart
Finish	Zinc



ASSW-HD

Extra Heavy Duty Adjustable Stand Side Winding - Fixed Handle

	_
Outer Tube	80mm x 80mm x 4mm
Inner Tube	70mm x 70mm x 4mm
Lift	310mm
Unit Weight	15kg
Static Load Capacity	4000kg
Closed Height	580mm
Drive Ratio	2:5:1
Finish	Zinc
Foot Plate Diameter	220mm



ASSW-H

Heavy Duty Adjustable Stand Side Winding - Fixed Handle

Side Willamig	i ixea i iariaie
Outer Tube	70mm x 70mm x 4mm
Inner Tube	60mm x 60mm x 4mm
Lift	350mm
Unit Weight	12.8kg
Closed Height	770mm
Static Load Capacity	2000kg
Finish	Zinc



ASSW-H-SHORT

Heavy Duty Short Adjustable Stand Side Winding - Fixed Handle

Outer Tube	70mm x 70mm x 4mm
Inner Tube	60mm x 60mm x 4mm
Lift	350mm
Unit Weight	11.65kg
Closed Height	610mm
Static Load Capacity	2000kg
Finish	Zinc



AS-MTHD

Heavy Duty Mounting Tubes Swivel

For Adjustable Stands

Unit Weight	1.75kg
Static Load Capacity	4000kg

			-	_		
n	n	Δ	r	Γu	ıh	Δ
		C		u	11.	_

OD	60mm
ID	44mm
Wall Thickness	8mm

Outer Tube

OD	76mm
ID	62mm
Wall Thickness	7mm




ASSW-HS-WP

Heavy Duty Short Adjustable Stand Side Winding

- Fixed handle with welded plate

Outer Tube	70mm x 70mm x 4mm
Inner Tube	60mm x 60mm x 4mm
Lift	350mm
Unit Weight	15kg
Closed Height	610mm
Static Load Capacity	2000kg
Finish	Zinc
Bolt Pattern	4x18mm W120mm H200mm
Steel Plate	10mm x 250mm x 170mm

Standard



AS14N

Standard Adjustable Stand

Lift	225mm
Unit Weight	3.7kg
Static Load Capacity	650kg
Ridge Spacing	82mm



AS20N

Standard Adjustable Stand

LITC	223111111
Unit Weight	4.5kg
Static Load Capacity	650kg
Ridge Spacing	82mm



AS27N

Standard Adjustable Stand

,	
Lift	225mm
Unit Weight	5.5kg
Static Load Capacity	650kg
Ridge Spacing	82mm



AS14

Standard Adjustable Stand

Including clamp

Lift	225mm
Unit Weight	4.7kg
Static Load Capacity	650kg
Ridge Spacing	82mm



AS20

Standard Adjustable Stand

Including clamp

Unit Weight	5.5kg
Static Load Capacity	650kg
Ridge Spacing	82mm



AS27

Standard Adjustable Stand

Including clamp

J	
Lift	225mm
Unit Weight	6.5kg
Static Load Capacity	650kg
Ridge Spacing	82mm



AS14LB

Standard Adjustable Stand

With pin locking swivel bracket supplied loose

Lift	225mm
Unit Weight	5.9kg
Static Load Capacity	650kg
Ridge Spacing	82mm




AS20LB

Standard Adjustable Stand

With pin locking swivel bracket supplied loose

bracket supplied loose		
Lift	225mm	
Unit Weight	6.7kg	
Static Load Capacity	650kg	
Ridge Spacing	82mm	

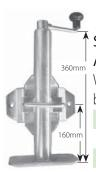


AS27LB

Standard Adjustable Stand

With pin locking swivel bracket supplied loose

Lift	225mm
Unit Weight	7.6kg
Static Load Capacity	650kg
Ridge Spacing	82mm



AS14B

Standard Adjustable Stand

With pin locking swivel bracket welded in position

	LIIC	223111111
	Unit Weight	5.9kg
¥	Static Load Capacity	650kg



AS20SQ

Standard Adjustable Stand

With pin locking swivel bracket welded in position

Square Tube	50mm x 50mm
Lift	225mm
Unit Weight	7.6kg
Static Load Capacity	650ka

LDSB1

Pin Locking **Swivel Bracket**

See Section 2





Clamp

Bolt On/ Weld On

See Section 2

- Page 24











Extra Height, Heavy Duty







ASHD-SQ

Heavy Duty Adjustable Stand Square tube with heavy duty swivel bracket welded on

Square Tube	60mm x 60mm
Lift	225mm
Unit Weight	11kg
Static Load Capacity	1250kg
Foot Plate Diameter	150mm
Closed Height	560mm

Also available ASHD-SQY in safety Yellow paint.

HDSB1



Heavy Duty Pin Locking Swivel Bracket Bolt-on/weld-on to suit heavy duty range of jockey wheel and stands

Suit Outer Tube	Heavy duty 60mm OD
Unit Weight	3.7kg
Dimensions	220mm (w) x 110mm (h)
Hole Size	16.5mm
Hole Centres	180mm
Plate Thickness	8mm

Adjustable Legs

Rear With Wheel

Zinc-weld on

Product Code	Length	Туре	Handle	Unit Weight	Finish	Swing Arc
ALRM5	500mm	Metric thread	Hex-head handle fitting	3.7kg	Zinc	Away
ALRM6	600mm	Metric thread	Hex-head handle fitting	4.0kg	Zinc	Away
ALRP5	500mm	Power thread	Slotted handle fitting	3.5kg	Zinc	Toward
ALRP6	600mm	Power thread	Slotted handle fitting	3.8kg	Zinc	Toward



ALW75

3" solid rubber wheel to suit ALRM/ALRP rear legs



Front With No Wheel

Zinc-weld on

Product Code	Length	Туре	Handle	Unit Weight	Finish	Swing Arc
ALFM5	500mm	Metric thread	Hex-head handle fitting	3.6kg	Zinc	Away
ALFM6	600mm	Metric thread	Hex-head handle fitting	3.8kg	Zinc	Away
ALFP5	500mm	Power thread	Slotted handle fitting	3.4kg	Zinc	Toward
ALFP6	600mm	Power thread	Slotted handle fitting	3.6kg	Zinc	Toward



ALFM6BOGA

Adjustable Leg Galv-Weld On

Brackets fitted - leg removable

	J	
Length	600mm	
Front	No wheel	
Туре	Metric thread	
Handle	Hex-head handle fitting	
Unit Weight	4.6kg	
Finish	Galvanised	



Handles

M Series Handles


Hex-head type - 19mm

Product Code	Length	Weight	Features
LH1M	600mm	740g	19mm Hex-Head
LH2M	700mm	840g	19mm Hex-Head
LH3M	900mm	1kg	19mm Hex-Head
LH2MD	590mm	600g	to be used on a drill



Slotted type

siotted type			
Product Code	Length	Weight	Features
LH1P	550mm	560g	
LH2P	700mm	680g	
LH3P	900mm	840g	
LH2PD	570mm	500g	to be used on a drill



WARNING: When using a power drill to adjust legs or stands, set drill on the lowest torque and speed setting. Failure to do so may result in damage to the internal components. **Strictly no impact drills!**

2024 - V2 www.manutec.com.au

Ouick Release

Adjustable Legs (Corner Steadies) Zinc





ALQR1

Adjustable Leg
Standard foot

Starradia 100t	
Lift	120mm
Height	410mm
Unit Weight	4.7kg
Einich	7inc



ALQR1-AF

Adjustable Leg
Aluminium foot

7 (1011)111111111111111111111111111111111		
Lift	120mm	
Height	410mm	
Unit Weight	4.7kg	
Finish	Zinc	



ALQR1-HDFT

Adjustable Leg
Heavy duty foot

rieavy duty 100t		
	Lift	120mm
	Height	410mm
	Unit Weight	5.0kg
	Finish	7inc



ALQR1-AFP

Adjustable Leg

Plastic coated foot		
Lift	120mm	
Height	410mm	
Unit Weight	4.7kg	
Einich	Hammortono	





ALQR2

Adjustable Leg

Standard foot		
Lift	180mm	
Height	460mm	
Unit Weight	5.1kg	
Finish	Zinc	



ALQR2-AF

Adjustable Leg Aluminium foot

Lift	180mm
Height	460mm
Unit Weight	5.1kg
Finish	Zinc



ALQR2-HDFT

Adjustable Leg

Heavy duty foot		
Lift	180mm	
Height	460mm	
Unit Weight	5.4kg	
Einich	7inc	



ALQR2-AFP

Adjustable Leg

Plastic coated foot		
Lift	180mm	
Height	460mm	
Unit Weight	5.1kg	

Hammertone





ALQR3

Adjustable Leg Standard foot

Lift	140mm
Height	520mm
Unit Weight	5.7kg
Finish	7inc



ALQR3-AF

Adjustable Leg

, lajastable	Leg
Aluminium	foot
Lift	140mm
Height	520mm

Lift	140mm
Height	520mm
Unit Weight	5.7kg
Finish	Zinc



ALQR3-HDFT

Adjustable Leg

Heavy duty foot		
Lift	140mm	
Height	520mm	
Unit Weight	6.0kg	
Finish	Zinc	



Finish

ALQR3-AFP

Adjustable Leg

Plastic co	ated foot
Lift	140mm
Height	520mm

Unit Weight 5.7kgFinish Hammertone





ALQR4LP

Adjustable Leg	
Large plate foot	
Lift	180mm
Height	620mm
Unit Weight	6.2kg
Finish	Zinc



ALQR4-AF

Adjustable Leg

Aluminum		
Lift	180mm	
Height	620mm	
Unit Weight	6.2kg	
Finish	7inc	



ALQR4-HDFT

Adjustable Leg

Heavy duty foot		
Lift	180mm	
Height	620mm	
Unit Weight	6.5kg	
Finish	Zinc	



ALQR4-AFP

Adjustable Leg

Plastic coated foot

Lift	180mm
Height	620mm
Unit Weight	6.2kg
Finish	Hammertone

WARNING: When using a power drill to adjust legs or stands, set drill on the lowest torque and speed setting. Failure to do so may result in damage to the internal components. **Strictly no impact drills!**

Adjustable Legs (Corner Steadies) Black Quick Release

Adjustable Legs - Black

Matt black finish plastic coated handle galvanised inner leg black aluminium foot

	Product code	Height (H)	Base Height (B)	Lift (L)
1	ALQR1-BK	410mm	240mm	120mm
2	ALQR2-BK	460mm	300mm	180mm
3	ALQR3-BK	520mm	260mm	140mm
4	ALQR4-BK	620mm	350mm	180mm
5	ALQR5-BK	715mm	400mm	230mm





WARNING: When using a power drill to adjust legs or stands, set drill on the lowest torque and speed setting. Failure to do so may result in damage to the internal components. **Strictly no impact drills!**

10 2024 - V2 www.manutec.com.au



Every ALQR Comes With:
1x zinc bracket and 2x bolts & nuts.





Adjustable Leg

Aluminium / plastic coated foot

Marrinania	plastic coatea root
Lift	230mm
Height	520mm
Unit Weight	5.7kg
Finish	Zinc / Hammertone

Adjustable Legs

Hammertone finish with plastic coated foot

	Product code	Height (H)	Base Height (B)	Lift (L)
1	ALQR1-AFP	410mm	240mm	120mm
2	ALQR2-AFP	460mm	300mm	180mm
3	ALQR3-AFP	520mm	260mm	140mm
3XL	ALQR3XL-AFP	520mm	360mm	230mm
4	ALQR4-AFP	620mm	350mm	180mm
5	ALQR5-AFP	715mm	400mm	230mm



AL-ALQR1-3

Quick Release Adjustable Leg

Powder coated finish with plastic coated foot

Closed Height	430mm		
Extension	160mm		
Lift:	120mm		
Extended Height	710mm		8° 8'
Replace	ALQR1, ALQR2, A	LQR3	4 5
Australian Registere Design Number: 20			
	Closed	Extension	Fully Extended

AL-ALQR3-5

Quick Release Adjustable Leg

Powder coated finish with plastic coated foot

Closed Height	520mm		
Extension	260mm		
Lift:	240mm		
Extended Height	1020mm		ST 65
Replace	ALQR3, ALQR4, A	LQR5	4 9
Australian Registere Design Number: 20		Extension	Fully Extended
	Closed	Extension	Fully Extended

WARNING: When using a power drill to adjust legs or stands, set drill on the lowest torque and speed setting. Failure to do so may result in damage to the internal components. **Strictly no impact drills!**

Adjustable Stands Spare Parts



JWBTR20

Thrust Race Bearing

ID	17mm
OD	35mm



Bronze Bush

Bush to suit ASSW-DL/H

AS-BB16 ID - 16mm (Vertical) AS-BB17 ID - 17mm (Horizontal)



ASSW-LOCKPIN

Drop Leg Locking Pin

With linch pin for ASSW-DL/DLLH

ameter	16mm



AS-SPRINGPIN-DL/H

To suit ASSW-DL/H 5mmX26mm, to suit handles and acme thread



ASSW-DL-HEXSHAFT

Replacement Hex Head Shaft To suit ASSW-DL/1.4M

Diameter	16mm
Hex	19mm
Overall Height	100mm



ASSW-LM-HEXSHAFT

Replacement Hex Head Shaft To suit ASSW-LM

Diameter	12mm
Hex	19mm
Overall Height	100mm



SW-PLASHANDGRIP

Plastic Handle Grip

To suit side winding handles

ID	12mm
OD	35.55mm
Handle	12mm



AS-DROPLEG

Drop Leg To suit ASSW-DL/DLLH

Tube	50mm x 50mm
Length	450mm
Hole	17mm
Hole Spacing	85mm



Lifting Nut

ASNUT-M	16mm to suit screw
	of all ASSW-M/MLH

ASNUT-DL/H 22mm power thread to suit

ASSW-DL/DLLH/H

ASNUT-HD Lifting nut to suit ASSW-HD 30mm



Lifting Screw

ASSCREW-M	Lifting screw -16mm power thread
	for ASSW-M

ASSCREW-DL/H Lifting screw -22mm

(7/8") power thread for ASSW-DI /DI H/H

Lifting screw -30mm ASSCREW-HD

power thread for ASSW-HD



ASNUT/SCREW-1.4m

42mm Lifting Nut & Screw To suit ASSW-1.4M



ASSW-RUBBERFOOT ASSW-RUBBERFOOT-50

Heavy Duty Circular Removable **Gripped Rubber Foot**

To suit the ASSW range with lock pin

Foot 155mm x 155mm x 16mm 40mm x 40mm / Tube 50mm x 50mm

Overall Height 105mm

Plastic End Cap



PLAS-Plastic end caps (2) CAPS50x50 for ALOR suits 50mm x 50mm tube PLAS-Plastic end caps (2)

CAPS70x70 for ASSW-DL/H/M suits 70mm x 70mm tube ID: 60mm x 60mm

PLAS-Plastic end cap (2) for ASSW-HD CAPS-HD

suits 120mm x 80mm tube ID: 110mm x 70mm

Handles



	SW- FIXEDHDL12	SW- FIXEDHDL16	SW- FIXEDHDL-HD	AS- LOOSEHANDLE	AS- LDSB-HANDLE
Suit	ASSW-L/M	ASSW-DL/H	ASSW-HD	ASSW-MLH/DLLH	AS-LDSB1
Type	Gear Shaft	Gear Shaft	Gear Shaft	Socket	
Style	Fixed	Fixed	Fixed	Loose	Swivel
Handle	12mm	16mm	15mm	19mm	

Bevel Gears

BEVGEARS-MK

2 pcs Bevel Gears for ASSW-M models **OD:** 35.55mm Teeth: 15

BEVGEARS-DL/HK

2 pcs Bevel Gears for ASSW-DL/H models Teeth: 17 OD: 47.75mm

BEVGEARS-HD

2 pcs Bevel Gears for ASSW-HD models SMALL: OD: 40mm Teeth: 10

LARGE: OD: 90mm Teeth: 25

BEVGEARS-ALQR (KEY WAY TYPE) 2 pcs Bevel Gears for ALQR legs ID: 13mm OD: 30mm Teeth: 12



Adjustable Legs Spare Parts



PLASCAP-ALQTOP

Plastic Top Cap (1) for ALQR

ID	42mm
OD	45mm



ALQR-QBOLT

Quick Release BoltFor ALQR mounting bracket



ALQR-MOUNTBRKT

Mounting Bracket
With Bolts/Nylocks for ALQR



ALQR-BKTBOLT

Bolt/Nyloc For ALQR bracket

Diameter 9.5mm



ALQR-PIN

Pivot Pin to suit all ALQR feet

Diameter 11.9mm



ALQR-PIN-SHORT

Pivot Pin to suit standard foot only ALQR-STDPLASFT

Diameter 11.9mm



ALQR-HEXSHAFT

Winding Shaft With Hex Fit for ALQR

Diameter	12mm
Hex	19mm
Overall Height	85mm



PLASCAPS50X50

Plastic end caps (2)
For ALQR suits

ID	42mm
OD	50mm



ALQR-FOOT-ALKO

Heavy Duty Steel Foot With rubber cover, to suit ALKO leg, includes pivot pin



ALQR-HDRUBFT

Heavy Duty Steel Foot With rubber cover for ALQR leg

Dimensions 80 x 150 x 25mm



ALQR-LARGEPLATE

Large Steel Plate Foot For ALQR leg

Dimensions 185mm x 95mm



ALQR-LGEALUMFT

Aluminium Foot Large For ALQR leg

Dimensions 80 x 150 x 25mm



SHEARPIN-ALOR

Shear Pin

To suit ALQR

Dimensions 4mm x 20mm



ROLLPIN-ALOR

Roll Pin

To suit ALQR (hex head shaft)

Dimensions 4mmX19mm



ALQR-LGEALUMFT-SP

Aluminium Foot Plastic Coated

Dimensions 80 x 150 x 25mm



ALQR-SPRING/PINS

Pin, Spring & Clip
To suit ALQR-HANDLE



Handle Set

To suit ALQR complete with springs/washers/pins



ALQR-HANDLE-P

Plastic Coated Handle Set To suit ALQR complete with springs/washers/pins



ALQR-STDPLASFT

Standard Metal Foot With plastic cover for ALQR Leg

Dimensions 75mm x 110mm



JWBTR-ALQR

Thrust Race Bearing
To suit ALQR

ID	17mm
OD	31mm